# Effect of Communication Frequency on Specific Absorption Rate of Electromagnetic Radiations in Human Body

## Amarjeet Kaur, Himani Malik, Asha Lather, V. K. Lamba

Abstract: In this paper a novel approach for analyzing penetration of electromagnetic radiations in human tissue at different frequency is presented. Moreover, we concentrated our work on analyzing the other related factors describing system performance like return loss& Voltage Standing Wave Ratio (VSWR). consider We use different communication frequencies to simulate antenna for analyzing variation in Specific Absorption Rate (SAR) of electromagnetic radiations (produced by handheld communication devices) in Human tissues at different communication frequencies.

Index Terms— Electromagnetic Interaction, Electromagnetic radiations, EM waves, Return Loss, Specific Absorption Rate, SAR, VSWR, XFDTD

# I. INTRODUCTION

Mobile phone industry has significantly gained the market in last few decades. People are in so much habit of keeping mobile phone with them in their daily life, that they call it as "Artificial Limb" also. Mobile phones are two way radio that use radio frequency for transmission and reception of voice and data. As the number of mobile phone users is increasing rapidly, it has become main concern to focus on the effect of radio frequency electromagnetic radiations produced by mobile phone responsible for establishing electromagnetic interaction between human body and mobile phone.

At communication frequency, human body behaves as a lossy dielectric and the EM radiation generated by mobile phone are able to penetrate through semisolid substances like living tissues and meat etc. to distance depending on its power density. Specific Absorption Rate (SAR) is the parameter for determining absorption of electromagnetic energy by human tissues.

In this paper, we have simulated tissue at different frequencies for analyzing the effect of frequency variation on SAR values & other important factors.

### **II. GEOMETRY USED FOR SIMULATION**

Using software XFDTD 7.2.3, we have created geometry of tissue with a dipole antenna in close proximity. Geometry

#### Manuscript received September 02, 2012.

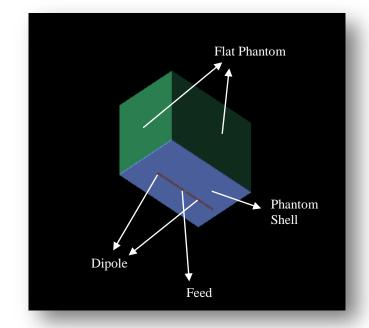
Er. Amarjeet Kaur, Department of Electronics& Communication Engg., ACME, Faridabad, India.

**Er. Himani Malik**, Department of Electronics& Communication Engg., HCTM, Kaithal, India.

**Er. Asha Lather**, Department of Electronics& Communication Engg., HCTM, Kaithal, India.

**Dr. V.K. Lamba**, Department of Electronics& Communication Engg., HCTM, Kaithal, India.

comprises of three parts i.e. Flat phantom, Phantom shell and a Dipole. Flat Phantom represents tissue simulating liquid which is being used for SAR measurement. Flat Phantom is a rectangular extrusion of dimension 220 X 150 mm with an extrusion in the +Z direction of 150mm. Flat Phantom is assigned the properties of tissue simulating liquid i.e. electrical properties as isotropic, magnetic properties as free space. The conductivity, relative permittivity and density are set as 0.9 S/m, 41.5 & 1000Kg/m<sup>3</sup> respectively.



# Figure 1. Basic geometry of tissue being simulated in close proximity with dipole antenna

Whereas, Phantom Shell is a plastic vessel that will hold the simulating liquid (Flat Phantom). For our simulation, we require only add the bottom of Phantom shell that separates the liquid from dipole source. We have kept this shell size same as that of Flat Phantom in X, Y dimensions and have a thickness of 2mm. We have assigned the electrical properties to Phantom shell as isotropic & magnetic properties as free space. The conductivity & relative permittivity are set as 0S/m& 3.7 respectively. After creating the geometry of tissue, we have designed a simple dipole antenna which comprises of two cylinder extrusions of radius 1.8mm and a length 161mm with a gap, where a voltage source of 50 ohm voltage source.



Published By: Blue Eyes Intelligence Engineering & Sciences Publication

# Effect of Communication Frequency on Specific Absorption Rate of Electromagnetic Radiations in Human Body

We have assigned electric and magnetic properties as perfect electric conductor & free space respectively. We have added SAR sensors for collecting the values of 1g and 10g average SAR data.

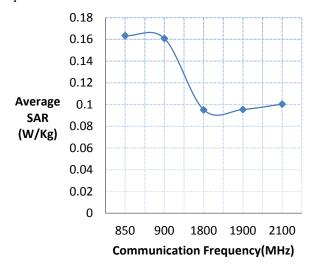
# **III. RESULTS**

We have measured average SAR values achieved at different communication frequencies for the tissue model we have designed. Table1 shows the results we have measured for this tissue model.

Table1. Simulation results for different operating
frequencies

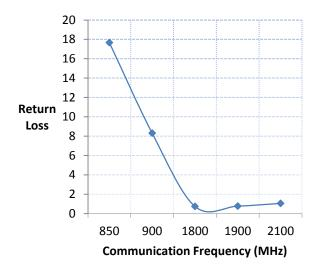
	Average			Return
Frequency	SAR	Reflection		Loss
(MHz)	(W/Kg)	coefficient	VSWR	(dB)
850	0.1634	1.017	1.301	17.67
900	0.1608	0.3837	2.245	8.32
1800	0.09511	0.9138	23.187	0.75
1900	0.09542	0.9138	22.201	0.78
2100	0.1004	0.8849	16.369	1.06

As shown in graph 1, SAR values achieved by simulating tissue at 850MHz& 900 MHz are 0.1634& 0.1608 W/Kg respectively. While SAR values achieved at frequency 1800, 1900 & 2100 are 0.09511, 0.09542& 0.1004 W/Kg. The lowest SAR value is achieved at 1800 MHz communication frequency. It shows that It is better to use mobile phones operating at or more than 1800MHz communication frequencies.



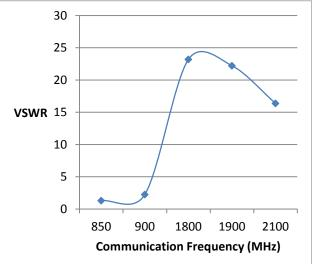
# Graph1. Variation in SAR with varying frequencies Graph 2

shows the variation in return loss with changing operating frequency. Graph shows that highest return loss of 17.67dB is achieved at 850 MHz operating frequency. The lowest return loss value is achieved at 1800 MHz frequency, which is approximately 0.75, while that in case of 1900& 2100 MHz is about 0.78 and 1.06 respectively.



# Graph2. Variation in Return Loss with varying frequencies

Graph 3 shows the variation in values of VSWR with varying communication frequency. For the tissue model we have used for simulation, at 850 MHz frequency we got lowest VSWR value. While highest VSWR values are achieved at 1800 MHz. At frequencies more than 1800 MHz, It shows a gradual decrease in VSWR value.





# **IV. CONCLUSION**

The conclusion comes out from here is that at 1800 MHz communication frequency, lowest SAR value is achieved in comparison with that achieved at other four frequencies which are commonly used for communication. Moreover, lowest Return loss & highest VSWR value are achieved at 1800 MHz frequency. It concludes that with health and safety point of view it will be safer to use mobile phones operating at 1800 MHz communication frequency. Moreover, better performance can also be gained at this frequency with highest VSWR and lowest return loss.



Published By:

& Sciences Publication

# REFERENCES

- D. A. A. Mat, F. Kho, A. Joseph, K. Kipli, S. Sahrani, K. Lias & A. S. Wani Marzuki, "Electromagnetic Radiation from Mobile Phone near Ear-skull Region" in International Conference on Computer and Communication Engineering (ICCCE 2010), 11-13 May 2010, Kuala Lumpur, Malaysia
- M. T. Islam, M. R. I. Faruque, N. Misran, "Reduction Of Specific Absorption Rate (SAR) In the Human Head With Ferrite Material And Metamaterial" in Progress In Electromagnetics Research C, Vol. 9, 47-58, 2009
- 3. Chang-xia Sun, Yong Liu, Fei Liu, "The Research of 3G Mobile Phone Radiation on the Human Head", IEEE Trans., 2011
- D. A. A. Mat, F. Kho, A. Joseph, K. Kipli, S. Sahrani, K. Lias & A. S. Wani Marzuki, "The Effect of Headset and Earphone on Reducing Electromagnetic Radiation from Mobile Phone toward Human Head"
- Minseok lung, Bomson Lee, "SAR Reduction for Mobile Phones Based on Analysis of EM Absorbing Material Characteristics", IEEE Trans., 2003
- Lisheng Xu, Max Q.-H. Meng, Hongliang Ren, "Effect of Subject Size on Electromagnetic Radiation from Source in Human Body Following 2450MHz Radio Frequency Exposure" in Proceedings of the 2007 IEEE International Conference on Integration Technology, March 20 -24, 2007, Shenzhen, China
- 7. Salah I. Al-Mously, "Assessment Procedure of the EM Interaction between Mobile Phone Antennae and Human Body"
- 8. Pedro Pinho12, Amelia Lopes1, Joao Leite1 and Joao Casaleiro, "SAR determination and influence of the human head in the radiation of a mobile antenna for two different frequencies", IEEE Trans., 2009
- mobile antenna for two different frequencies", IEEE Trans., 2009
  9. Ali Zamanian and Cy Hardiman, "Electromagnetic Radiation and Human Health: A Review of Sources and Effects" in High Frequency Electronics,16-26, July 2005
- Shalatonin V. I., "Mobile Phones and Health: The Key Role Of Human Body Flids in Bioeffects of Non-Thermal EM Radiation" in 200818th Int. Crimean Conference "Microwave Telecommunication Technology" (CriMiCo'2008). 8-12 September, Sevastopol, Crimea, Ukraine© 2008: CriMiCo'2008 Organizing Committee; CrSTC. ISBN: 978.966.335.166.7. IEEE Catalog Number: CFP08788
- 978.966.335.166.7. IEEE Catalog Number: CFP08788
  11. B. Blake Levitt and Henry Lai, "Biological effects from exposure to electromagnetic radiation emitted by cell tower base stations and other antenna arrays" in Environ. Rev. 18: 369–395 (2010)
- P. Salonen, L. Sydanheimo, M. Keskilammi, M. Kivikoski, "A small planar inverted-F antenna for wearable applications," Wearable Computers, 1999. Digest of Papers. the Third International Symposium on, pp. 95-100, 1999.

# AUTHORS PROFILE



**Er. Amarjeet Kaur**, M.Tech in Electronics & Communication Engineering. She performed research work on Electromagnetic Interaction Between Human Body & Hand-held RF devices like Mobile phones etc.



**Er. Himani Malik**, M.Tech in Electronics & Communication Engineering. She performed research work on Effect of Thickness and material on electronic properties of GAA-MuGFETs



**Er. Asha Lather**, M.Tech in Electronics & Communication Engineering. She performed research work on Nano Technology.



**Dr. V.K. Lamba**, PHD in Nano Technology. He has done M.Tech in VLSI. He has been handling various Government projects based on Nano Technology. He has done deep research in Nano Technology.



Published By:

& Sciences Publication

Blue Eyes Intelligence Engineering